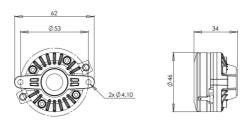


DE5

HF Drivers - 0.5 Inches

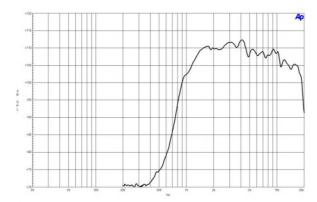


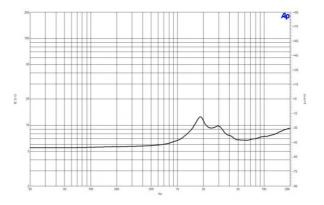


- 20 W continuous program power capacity
- 25 mm (1 in) aluminium voice coil
- 1/2" horn throat diameter
- Mylar diaphragm
- 1500 18000 Hz response

• 109 dB sensitivity Available exclusively with 4.8+2.8 mm fast-on terminal tab

HF Drivers- 0.5 Inches





SPECIFICATIONS¹

Throat Diameter	13 mm (0.5 in)
Nominal Impedance	8 Ω
Minimum Impedance	6.7 Ω
Nominal Power Handling ²	10 W
Continuous Power Handling ³	20 W
Sensitivity ⁴	109.0 dB
Frequency Range	2.0 - 18.0 kHz
Recommended Crossover ⁵	2.5 kHz
Voice Coil Diameter	25 mm (1.0 in)
Winding Material	Aluminium
Inductance	0.1 mH
Diaphragm Material	Mylar
Flux Density	1.65 T
Magnet Material	Neodymium Ring

MOUNTING AND SHIPPING INFO

Two M4 holes 180° on 53 mm diameter	(2.1 in)		
Overall Diameter	62 mm	(2.44	in)
Depth	34 mm	(1.33	in)
Net Weight	0.17 kg	(0.37	lb)
Shipping Units			8
Shipping Weight	1.55 kg	(3.42	lb)
Shipping Box 130x110x90 mm (5.	12x4.33	x3.54	in)

SERVICE KIT

Replacement	diaphragm	М	MDDE58
.cp.accc.	alapinagin.		

- Driver mounted on B&C ME 45 horn + 1/2" adaptor
 2 hour test made with continuous pink noise signal within the range from the recommended crossover frequency to 20 kHz. Power calculated on rated minimum impedance.
 3. Power on Continuous Program is defined as 3 dB greater than the Nominal rating.
 4. Applied RMS Voltage is set to 2.83 V for 8 ohms Nominal Impedance.
 5. 12 dB/oct. or higher slope high-pass filter.